

Unique drilling systems for high demands on productivity and aesthetics

Content



Drilling System

Unique drilling systems for high demands on productivity and aesthetics

Drilling system – Overview	4-5
Cabineo 12 – Time-saving cabinet connector for corner joints from 13 mm	8-9
Cabineo 8 – Time-saving cabinet connector for centre panels from 16 mm	10-11
Cabineo 8 M6 – Wear-resistant cabinet connector for various materials and increased strength	12 – 13
Cabineo insert M6 – For repeated assembly and disassembly without loss of strength	14 – 15
Application examples – Cabineo	16 – 17
Advantages of Cabineo – Simple, fast and strong	18
Cabineo compared with cam and dowel	19
Examples of manufacturing and assembly processes – Cabineo	20-21
Cabineo with CNC – Specific equipment options for CNC machines for Cabineo	22-23
CNC tools – For Cabineo	24
Accessories/Spare Parts	26-27
Technical information	28-29
We are here for you!	32-33
Overview of connectors	34-35
Disclaimer regarding load limits	35





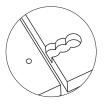
Features Cabineo



Fast assembly



High clamping force



No edge drilling



No dowel holes

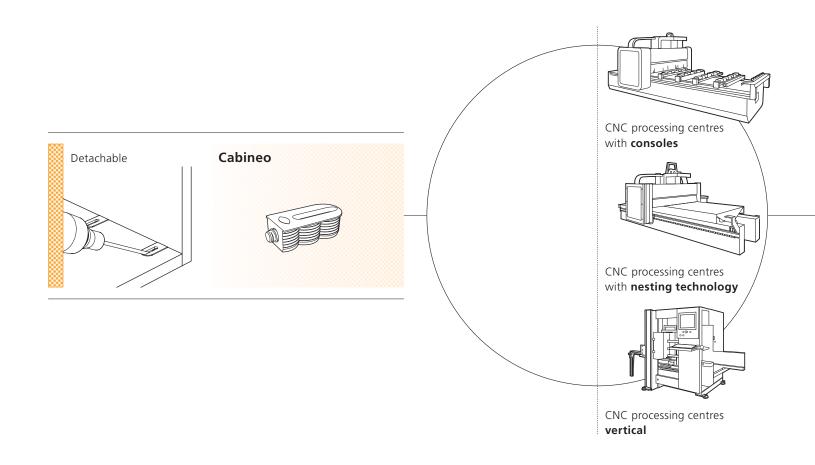


One-piece and pre-installed

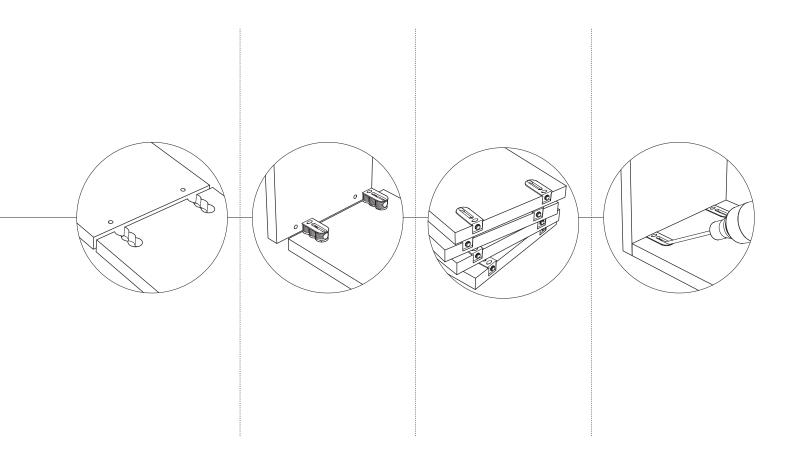
Drilling System

Overview

Joining methods	Connector	Mac	hines
		Power tool	CNC machines



Sequence			
1 Processing	2 Connector insertion	3 Deliver flat pack	4 Assembly
1 Processing	2 Connector insertion	3 Deliver flat pack	4 Assembly





With the protruding screw the workpieces are perfectly aligned. Then we simply join them with a cordless drill. >>

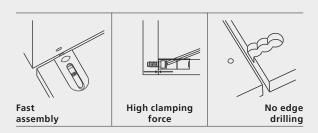


Cabineo 12

Time-saving cabinet connector for corner joints from 13 mm



Features



Cabineo 12 is a one-piece cabinet connector which can be used with all CNC machines because only surface machining is required. The Cabineo is installed in the board either in the workshop or on site. The pre-assembled screw in the connector is screwed into the 5 mm hole of the second workpiece using a cordless drill. Cabineo impresses with its time-saving processing and assembly as well as the high clamping force which leads to stable connections without the need for additional dowels. Cabineo is available in white or black.





Cabineo 12	Art. No.
500 pieces	186320
2000 pieces	186321



Cabineo 12 black	Art. No.
500 pieces	186330
2000 pieces	186331

Cabineo 8/12 Starter set	Art. No
Cabineo 8 + 12 (40 pieces each),	186305
incl. Cabineo hex bit and set of cover caps (40 pieces)	

www.lamello



Experience the connector live and receive comprehensive product information!











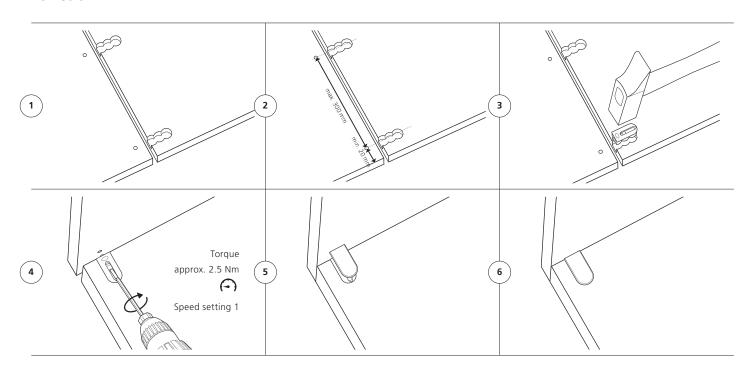




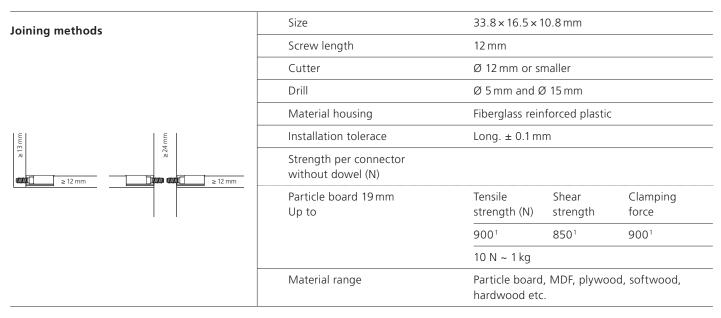




Function



Technical data

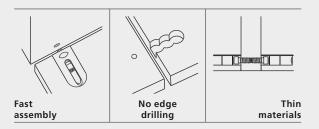


Cabineo 8

Time-saving cabinet connector for centre panels from 16 mm



Features



Cabineo 8 is a one-piece cabinet connector which can be used with all CNC machines because only surface machining is required. The Cabineo is installed in the board either in the workshop or on site. The pre-assembled screw in the connector is screwed into the 5 mm hole of the second workpiece using a cordless drill. Cabineo impresses with its time-saving processing and assembly as well as the high clamping force which leads to stable connections without the need for additional dowels.

Articles



Cabineo 8	Art. No.
500 pieces	186310
2000 pieces	186311



Cabineo 8 black	Art. No.
500 pieces	186340
2000 pieces	186341

Cabineo 8/12 Starter set	Art. No
Cabineo 8 + 12 (40 pieces each),	186305
incl. Cabineo hex bit and set of cover caps (40 pieces)	

www.lamello



Experience the connector live and receive comprehensive product information!











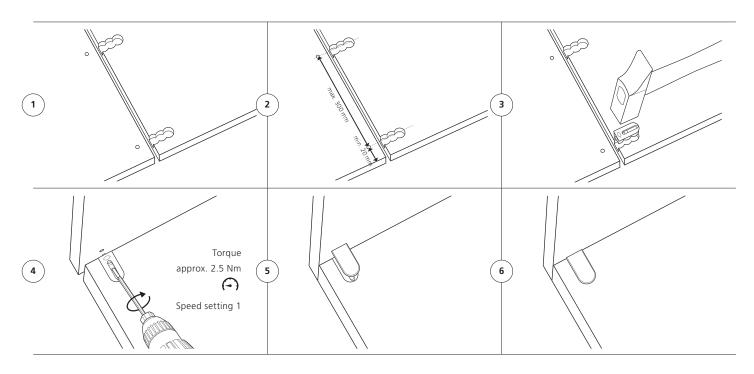




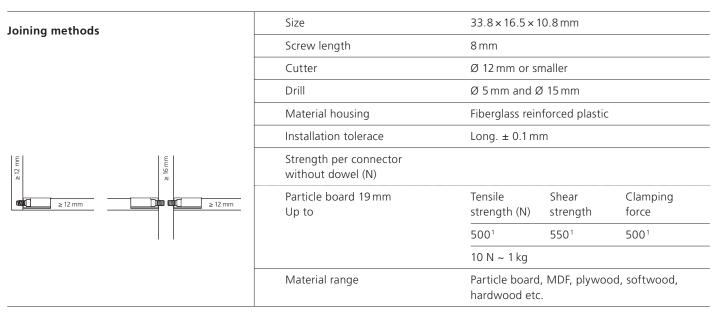




Function



Technical data



Cabineo 8 M6

Wear-resistant cabinet connector for various materials and increased strength



Features



Cabineo 8 M6 is a one-piece cabinet connector which can be used with all CNC machines because only surface machining is required. The connector is ideal when joining wood composites with materials such as aluminium, steel or compact laminate.

After installing the connector in the board, the pre-assembled metric screw is screwed into a threaded hole or a socket, using a cordless drill.

Cabineo impresses with its time-saving processing and assembly as well as the high clamping force which leads to stable connections without the need for additional dowels. Cabineo is available in white or black.



Articles



Cabineo 8 M6	Art. No.
500 pieces, metric thread M6	186315
2000 pieces, metric thread M6	186316



Cabineo 8 M6 black	Art. No.
500 pieces, metric thread M6	186345
2000 pieces, metric thread M6	186346

Cabineo 8 M6 Starter set	Art. No.
Cabineo 8 M6 (80 pieces), insert and cover	186306
caps (40 pieces each), Cabineo insertion tool (1 piece)	, Cabineo
hex bit 1/4" (1 piece)	

www.lamello



Experience the connector live and receive comprehensive product information!









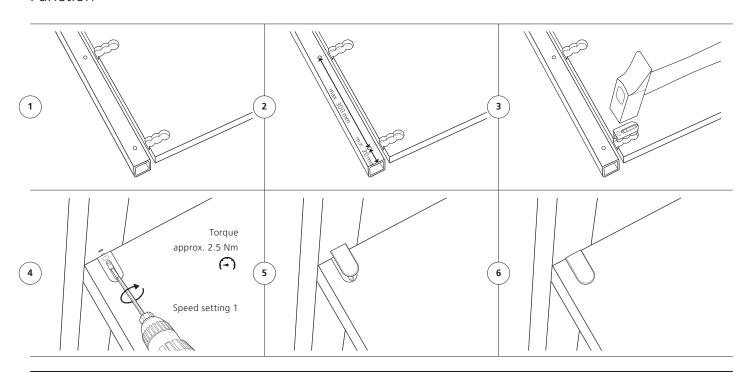




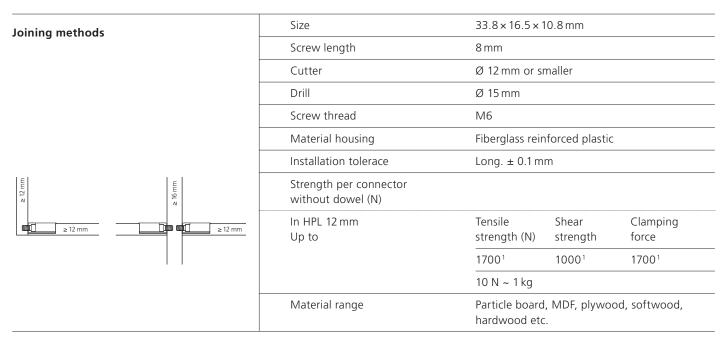




Function




Technical data

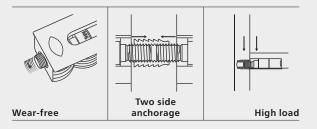


Cabineo insert M6

For repeated assembly and disassembly without loss of strength



Features



The Cabineo insert M6 is a threaded insert to drive in, which can be used in combination with the Cabineo 8 M6. It is ideal for applications where the thread cannot be cut directly into the workpiece or to increase the strength in corner and dividing panel joints. The Cabineo insert M6 is hammered into the through-hole of the middle panel so that the Cabineo can reach into the insert from both sides. The same connector and insert can be used everywhere for corner and dividing panels.



Cabineo insertion tool is included in delivery for the inserts.



Cabineo insert M6 × 12.3	Art. No.
100 pieces	186370
500 pieces	186371



Cabineo insert M6 × 15.3	Art. No.
100 pieces, for dividing panels	186375
500 pieces, for dividing panels	186376



Cabineo insert insertion tool	Art. No.
For insert M6	276310

www.lamello



Experience the connector live and receive comprehensive product information!











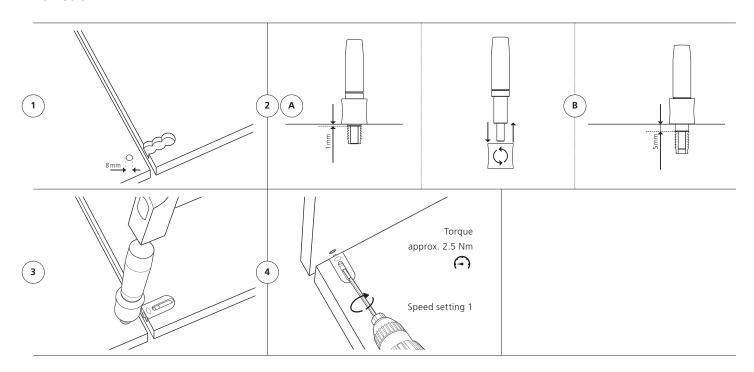




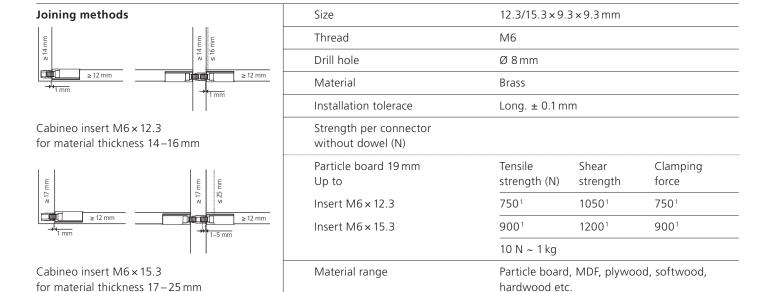




Function



Technical data



Application examples

Cabineo

- Furniture manufacturing, interior fitting, trade fair construction, shop fitting, caravans
- Built-in cupboards, free-standing cupboards, kitchen cabinets, wall units, bookshelves, toilet partitions etc.
- Corner connections between the side panel and the base or top panel, dividing wall connections and joints of fixed shelves













Cabineo 8 M6

Advantages of Cabineo

Simple, fast and strong

1. Advantages in production

Time-saving in production



- Optimised process due to surface machining;
 no edge drilling necessary
- Only one tool change from 5 mm to 15 mm drill;
 no tool change for the dowel hole drill necessary
- No dowel holes means less drill holes per connector
- Shallow element of 10 mm allows for panels from
 12 mm thickness

2.Advantages in transportation

Time-saving in transportation



- Efficient pre-installation of the one-piece connector in the factory
- Flat pack delivery with pre-installed connectors
- No extra bags or loose hardware required with furniture shipment
- Detachable for transport or if the fixed shelves need adjusting


3. Advantages in assembly

Time-saving in the assembly



- One-piece connector without dowels; no pre-assembly of screws or dowels in the side panels necessary
- Easy positioning of the Cabineo in the corresponding hole due to the protruding screw
- Fast assembly with a cordless drill
- Installation of fixed shelves or vertical dividers in an already assembled unit

Cabineo compared with cam and dowel



Examples of manufacturing and assembly processes

Cabineo



Flatpack workpiece delivery with pre-assembled connector.



Place furniture side on base. The element is correctly positioned by the protruding screw.



Join furniture elements with cordless drill and Cabineo tool. Easy, fast working with preset torque approx. 2.5 Nm.



Position top and push towards the furniture side.



Screw front corner in place with a cordless drill. This makes one-man assembly easy.



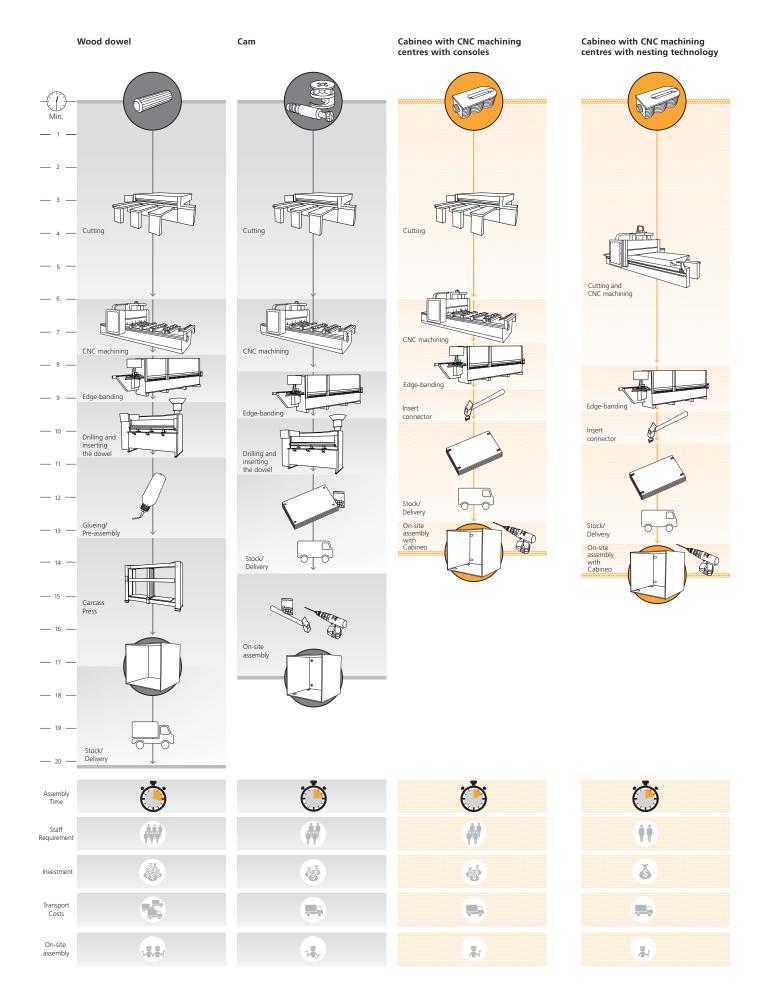
After assembly, fasten the fixed intermediate shelves in the required positions.



Tip:

- Place one side of the shelf on the shelf support and fasten the other side
- Retract the screw to facilitate installation.





Cabineo with CNC

Specific equipment options for CNC machines for Cabineo





CNC machine

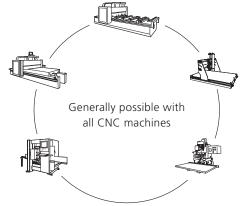
Homag CENTATEQ N-600

Homag has developed the unmanned installation of the Cabineo connector on its nesting CNC machine CENTATEQ N-600. First, the multispindle aggregate from Benz creates the drill shape, consisting of 3 drill holes, in one plunge. Once the panels are cut to size, the machine will commence with the fully automated insertion of the Cabineo into the board.

Gannomat Basica Variabel 0194

First, the 3 spindle aggregate drills the 15 mm drill holes in one plunge. Following this, the Cabineo is held by an insertion aggregate and is pressed into the board. The 5 mm holes for the Cabineo screw are drilled either with the boss hinge aggregate or the 11 spindle shelf pin aggregate.













www.lamello



Experience CNC live and receive comprehensive product information!







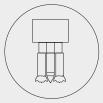












CNC tools - aggregate

Benz MULTI V3 CABINEO

Benz has developed a 3 spindle aggregate to drill the holes for the Cabineo in one plunge. This reduces the production time to 1–2 seconds (1 drill, anti-clockwise rotation; 2 drills, clockwise rotation).

Atemag VERTINEO Function Line

Atemag offers an aggregate for the efficient machining of the three Cabineo drill holes in one process step (2 drills, anti-clockwise rotation; 1 drill, clockwise rotation).



CNC tools

Leuco triple drill

Leuco developed the three meshing drills for aggregates with triple multi-spindle head

Leitz triple drill

Leuco triple drill set for Cabineo aggregate.









CNC tools

For Cabineo



Drilling System

Cabineo dril/cutter

Art. No.



Cabineo drill Ø 15 mm with short centering point 136312

Art. No.

Cabineo cutter Ø 10 mm

136310

1

Art. No.

Cabineo cutter Ø 12 mm

136311

Cabineo drills for triple aggregate*

- 20 (1)	 - 141	
70.00	 	_
998	_	

Art. No.

Cabineo drills for aggregate Ø 15 mm RH carbide tipped (right hand rotation)

136314



Art. No.

Cabineo drills for aggregate Ø 15 mm LH carbide tipped (left hand rotation) 136315

^{*} Benz: 2×136314 and 1×36315 (MULTI V3 CABINEO) Atemag: 1×136314 and 2×136315 (VERTINEO Cabineo Drilling)



Accessories / Spare Parts



Cabineo

Cabineo installation tool	Art. No.
With handle, incl. hex bit 1/4"	256300
Cabineo hex bit 1/4"	Art. No 27631 2
Cabineo nex bit 1/4	270312
	Aut. No.
Cabineo hex bit 1/4" GL 80 mm	Art. No 276308
Cabineo hex bit 1/4" GL 80 mm, 100 pieces	276309
Cabineo dril/cutter	Art. No
Cabineo drill Ø 15 mm with short centering point	136312
	Art No
Cabineo cutter Ø 10 mm	Art. No 136310
- Cabineo catter & Tollini	150510
,,,,,,,,,,,,,,,,,,,,,,,,,,,,,,,,,,,,,,,	Art. No
	136311
Cabineo cutter Ø 12 mm	
Cabineo cutter Ø 12 mm	
<u></u>	
Cabineo drills for aggregate* Ø 15 mm	
<u></u>	
Cabineo drills for aggregate* Ø 15 mm	136314
Cabineo drills for aggregate* Ø 15 mm	Art. No 136314 Art. No 136315



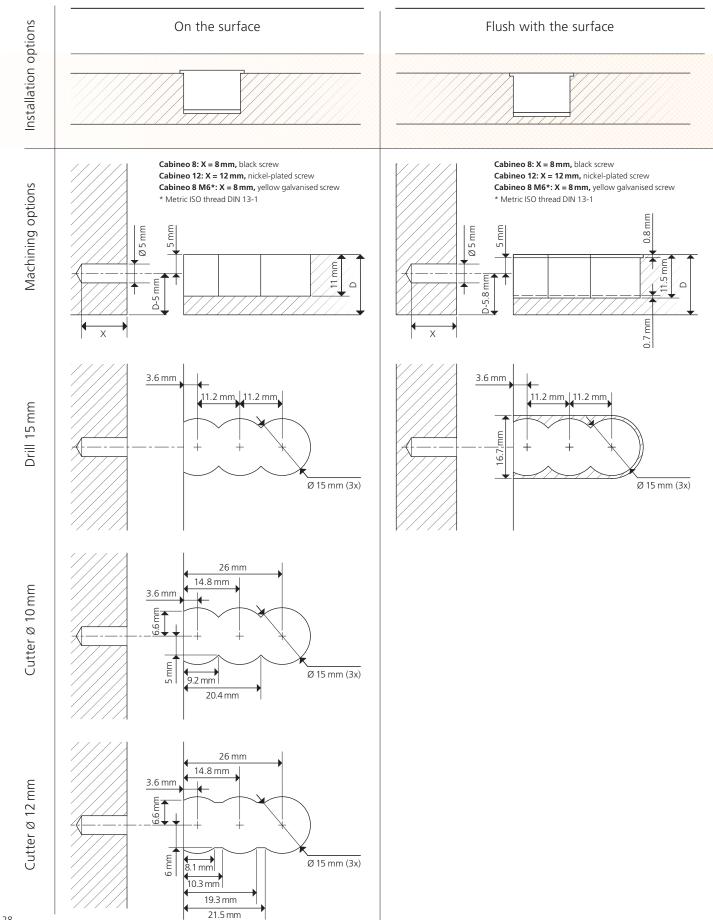
Cabineo cover caps	Art. No.		Art. No.
	100 pieces		2000 pieces
RAL 9003 signal white	1863505	\bigcirc	1863515
RAL 9010 pure white	186350W		186351W
RAL 9018 papyrus white	186350P		186351P
RAL 1015 light ivory	186350H		186351H
RAL 1011 brown beige	186350B		186351B
RAL 8007 fawn brown	186350R		186351R
RAL 7040 window grey	186350F		186351F
RAL 7005 mouse grey	186350A		186351A
RAL 9005 jet black	186350T		186351T
Metal look, silver	186350C		186351C
Metal look, nickel	186350N		186351N
Metal look, dark steel	186350D		186351D



Cabineo insert insertion tool	Art. No.
For insert M6	276310

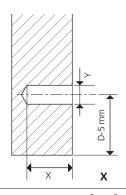
Technical information

Machining Cabineo



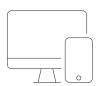
Flush cover cap HPL on the surface Cabineo 8 M6*: X = 8 mm, yellow galvanised screw Cabineo 8: X = 8 mm, black screw Cabineo 12: X = 12 mm, nickel-plated screw * Metric ISO thread DIN 13-1 Cabineo 8 M6*: X = 8 mm, yellow galvanised screw * Metric ISO thread DIN 13-1 2.1 mm 0.95 mm 1 mm 3.6 mm 0.25 mm 3.5 mm 11.2 mm | 11.2 mm 11.2 mm 11.2 mm 18.8¦mm Ø 15 mm (3x) Ø 15.2 mm (3x)

Machining Cabineo Insert



X	X	$Y = \emptyset$
	[mm]	[mm]
Cabineo 8 M6*	8	5
Insert M6 × 12.3	13.5	8
Insert M6 × 15.3	16.5	8

www.lamello



Experience processing methods and installation options live, including comprehensive product information!




















We are here for you!

Personal consultation

Do you have any questions concerning our products or a certain application? Would you like to learn more about the process benefits for your business? Our qualified employees and sales partners will be happy to help you quickly and competently, whether by telephone, online or during a personal consultation on site.

Latest news

Stay up-to-date and sign up for our Lamello News and e-newsletter. Become part of the Lamello community on social media and be inspired, or visit our stand at one of the numerous trade fairs. We are always happy to hear from you.



Quality is one of the cornerstones of our business, and so our products are designed to last. If a repair is necessary, we can offer you uncomplicated service through our certified Lamello service partners and a spare parts warranty of at least 10 years.



Support in your planning

With the connector search and the P-System configurator on our website, you can quickly find the right connector for your design and requirements. With CAD data for our connectors, tips and tricks, as well as videos about the wide range of applications, we can guide and support you in your planning on our website and on the Lamello YouTube channel.

Qualified sales partners

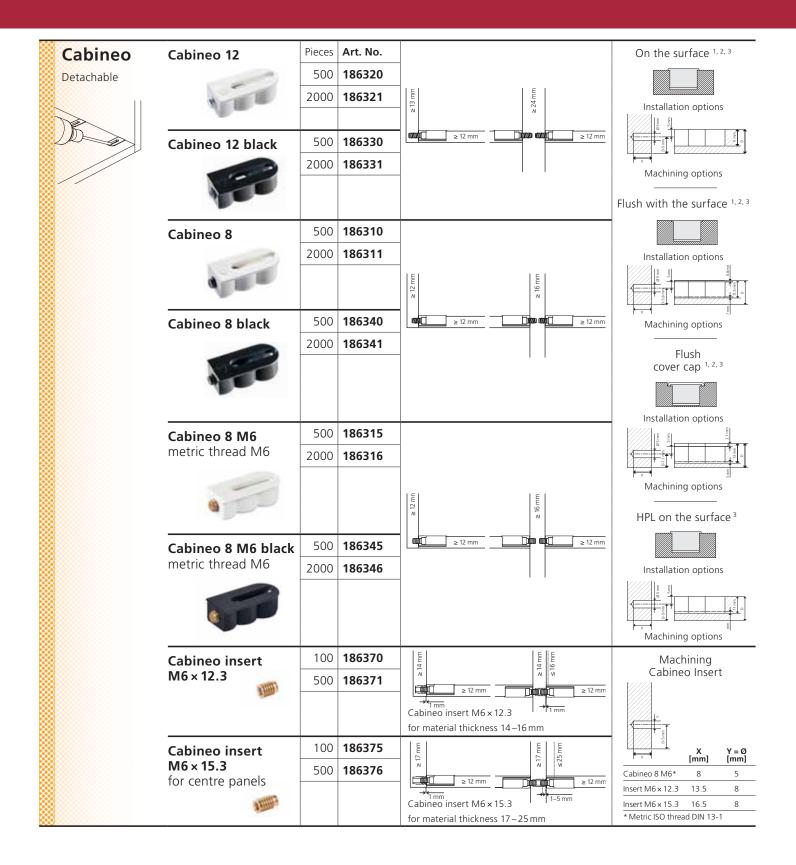
Our professional and committed sales partners provide you with qualified advice, always keeping you informed about new products. This way, you can see the benefits of our products first hand.

Competent planning and machining partners

From planning and design to the right tool to machine with the CNC machine: more than 40 industry-leading partner companies support the efficient use and integration of our products into your production.

Overview of connectors


Drilling System



- 1 Cabineo 8: X = 8 mm, black screw
- 2 Cabineo 12: X = 12 mm, nickel-plated screw
- 3 Cabineo 8 M6*: X = 8 mm, yellow galvanised screw
 - * Metric ISO thread DIN 13-1

Disclaimer regarding load limits

Wherever we list information on material strength or loads for our products, they are empirical values of load limits, based on specifically defined test conditions similar to DIN 68501:2016-11. Specific characteristics, in particular to the effect that the products will reach the listed loads in the actual used case, are not thereby guaranteed. Rather, it is the responsibility of the respective user to check and ensure the suitability of the products for each specific used case. Since actual load limits substantially depend on circumstances unrelated to the products themselves, e.g. the properties of the carrier materials used, the assembly or the installation environment, any advice provided by us in the form of a product recommendation with regard to a specific suitability is always non-binding and does not release the user from his or her own examination. To the maximum extent possible under the law, all warranties, express or implied are DISCLAIMED. This includes, but is not limited to, any warranty of fitness for a particular purpose or merchantability. We undertake no responsibility that the goods except as may be included in any contract, and we assume no responsibility that the goods will be fit for any particular purpose, except as may be provided in any contract.



Joining technology Hauptstrasse 149 CH-4416 Bubendorf Tel. +41 61 935 36 36 Fax +41 61 935 36 06 info@lamello.com www.lamello.com