

Subsequent installation of fixed shelves with Clamex P-14 Flexus



Do you want to install a fixed shelf or a dividing panel in a cabinet that has already been fitted on a customer's site? Thanks to the Clamex P-14 Flexus, you can do so quickly and easily.

How it works:





Mill P-System grooves in the shelves and move the centre position to the workpiece. Drill an access opening



Insert the connector halves



Mark the milling axis from the shelf to the desired position on the sides of the cabinet



Move the shelf down from above until the positioning pins lock into place in the counterpart



Align the Zeta P2 to the marking and mill grooves into the sides of the cabinet



Tighten the Clamex P-14 Flexus





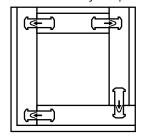
Detachable furniture connector with flexible positioning pins



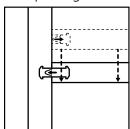


Advantages

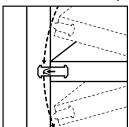
Flexible assembly sequence



Simple alignment

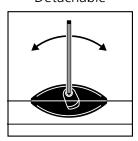


Versatile assembly

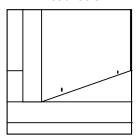


All advantages of the Clamex P also apply to the Clamex P-14 Flexus!

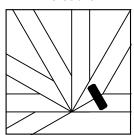
Detachable



Aesthetic



Versatile



Articles Clamex P-14 Flexus

80 × 🍣	145315	300 ×	145316	1000 ×	145317	2000 ×	145318
Pairs	Art. No.	Pairs	Art. No.	Pairs	Art. No.	Units	Art. No.



Manufacturer: Lamello AG

Joining technology

Hauptstrasse 149 CH-4416 Bubendorf Tel. +41 61 935 36 36 Fax +41 61 935 36 06 info@lamello.com www.lamello.com